Day 2: Welcome back!

Find your seat.



Get out your HDSN and a pen or pencil.

Keep your laptop closed.

At the beginning of each class, you will ...

1) Sit in your assigned seat (after putting your phone up!)

2) Get out your Handy Dandy Science Notebook and a pencil/pen (sharpeners in the supplies caddy on your table.)

3) Put your stuff on the tray under your chair.

4) Wait quietly for the helpers to set up the Science Starter.

5) Write down answers for all questions and wait for everyone to finish.

6) Check your answers and make corrections if needed.

NOTE: If you are absent, put a stamp in the box to earn credit for that day. Stamps are in the Supply Zone!

Class Helpers

Everyone will have a chance to be a class helper once during the year.

Class helpers are responsible for setting up the Science Starter each day.

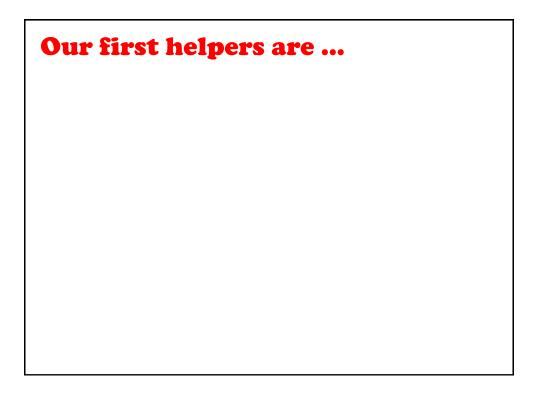
Helpers also prompt their classmates to write down answers.

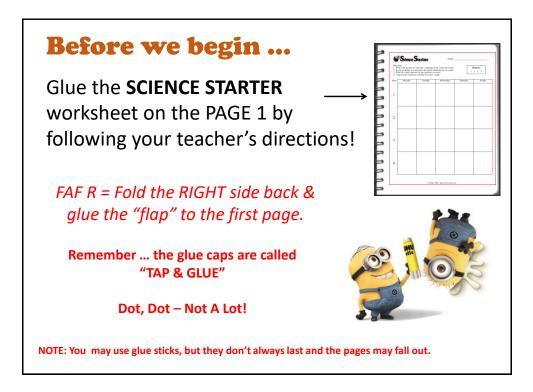
After 2-3 minutes, one of the helpers will need to ask for volunteers to give answers and then use the "clicker" to go through the answers.

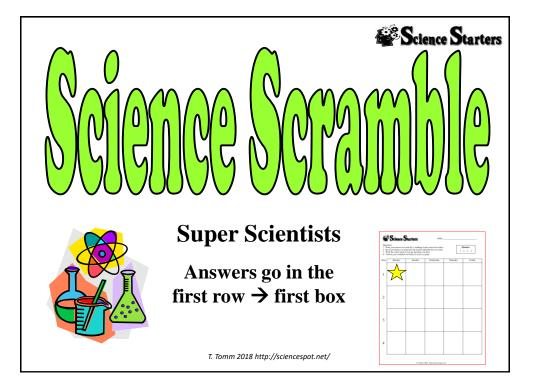
Helpers also help collect papers, return papers, and set up for class activities and experiments.

CAUTION: DON'T LOSE MINIONS FROM WASTING CLASS TIME!

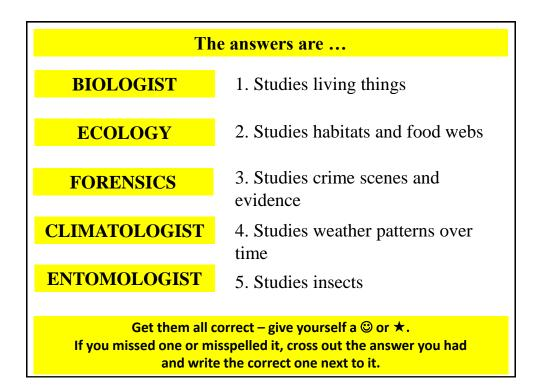








Can you unscramble all the words below? Hint: First letter of each word is underlined.		
SLI <u>B</u> OGITO	1. Studies living things	
LGCO <u>E</u> OY	2. Studies habitats and food webs	
ONECSI <u>F</u> SR	3. Studies crime scenes and evidence	
GITMATLSOLOI <u>C</u>	4. Studies weather patterns over time	
TNSOLO <u>E</u> MGOIT	5. Studies insects	
Not sure? Take a guess! You need an answer for every #.		







Time to check your answers.

Make corrections or additions as we go over the information!

Grading Procedure

The grading scale is: A = 90-100 B = 80-89

C = 70-79 D = 60-69 F = Below 59 What grade would you earn for each percentage?

$$98\% = A$$

 $51\% = F$
 $79.4\% = C+$

Grades are based on **TOTAL POINTS** with each assignment worth 100 points.

Homework grades will count as 1 grade, quizzes and notes will count as 2 grades, and tests and projects will count as 3 grades.



#5

Late Work Policy

Late assignments will receive a ZERO grade.

You may use a pass slip to earn FULL credit on a late assignment ONE TIME each semester.

After school detentions will be required to earn credit for any other late work.

Corrections Policy

No options for corrections will be available for quizzes and tests as you should be prepared prior to taking the quiz/test.

Corrections may be allowed on an assignment if sufficient effort has been shown on the first attempt and the teacher feels you deserve another chance to show me what you have learned.

CAUTION: NO CHEATING ZONE

<u>All the people</u> involved will earn a **ZERO** on that assignment, quiz, or test and be referred to the office.

Remember ... It's ok to give <u>help</u> or <u>hints</u>, but it is NOT ok to give <u>answers</u>!

Make-up Work Policy



What should you do if you were absent?

Stamp the box on your Science Starter page to get credit.

You will need to go to **MRSTOMM.COM** \rightarrow **ASSIGNMENTS** to see what you missed when you were absent.

Check the **ASSIGNMENT BOARD** - white board area by classroom computer. Worksheets will be posted there by date along with the page #s.

Quizzes and tests <u>must be completed</u> in your teacher's room. You will need to make arrangements to make up the work during lunch, study hall, homeroom, or after school.

How long do I have to make up work?

You have **two** days for the day you were absent to make up work assigned while you were gone.

Example: If you were gone on Monday and return to class on Tuesday, your make-up work will be due on Wednesday. Tuesday is the first day and Wednesday is the second.

Any work that was due the day you were absent should be turned in when **you return to class**.

Example: If you were gone on Monday and an assignment was handed in, you will be expected to hand in the work on Tuesday. The assignment was assigned while you were in class and is not considered make-up work. This rule also applies to quizzes, tests, and projects.

Make-up work is YOUR responsibility!

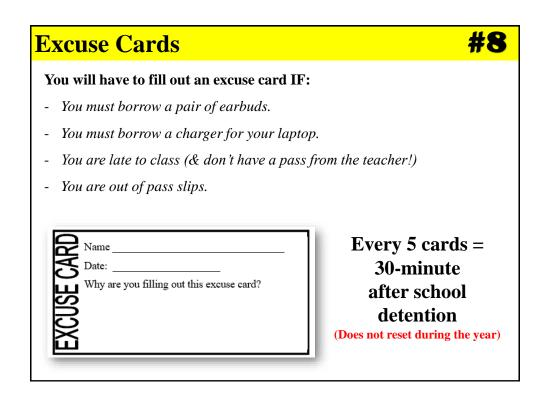
#7

Need extra help?

Ask questions during class when we have time to work on assignments or make arrangements to come in during homeroom, study hall, or after school.



Do not wait until an assignment is due to ask for help.



Hall Pass Policy

Each student will have 12 hall passes to use in a semester for trips to the restroom, to get a drink, go to your locker, or go anywhere else.

If you lose your passes or use all of them, you will have to use an excuse card each time you need to use one – either to go the restroom, get a drink, or for any other reason.

Unused passes can be counted as extra credit or turned in for candy at the end of the semester !

BONUS: Pass slips may be used instead of filling out an excuse card!

NOTE: If you are sick, let me know that you are in need of the restroom. I will not charge you a pass if it is an emergency.

	#9	
My Science Passes Name Seaple this slip in your HDSN: If you need to use a pass, aik, permission first and then cut out one pass, fill it out, and give it to the teacher. Things for somember Make your passes lan - you will have pair any order or amed in for some family and winder. For any order or amed in for some family and winder. If you are passes above "family" in the relation - you are der any of the are for the some family. Thys have not passes, you will have it in an ensure of your have passes, you will have it in an ensure of you have not passes you will have it in an ensure or any passes, you will have it in an ensure or and with your passes, you will have it in an ensure or and will your use used to use you		
Nata Date Used Reason	Name Date Used Reaton	
Name Date Used Reason	Name Date Used Reason	
Name Date Used Reason	Name Date Used Reason	
Name Date Decd Reason	Name Date Used Reason	
Name Date Used Reason	Name Date Used Reason	

More about passes ...

Make your passes last – you will not get a new sheet until January.

Try to use passes during "down" time in class – not at the start or during discussions & activities.


If possible, use the restroom & get drinks between classes.

RULES:

Ask permission first.

Cut out a slip, fill it out, and then give to the teacher. Take a MINION PASS with you \rightarrow Look by the door!

If there are not any passes available, you will have to wait for someone to get back to class!



Backpacks/Book Bags Policy #10

Large backpacks or book bags may be used to bring your materials to/from school, but should stay in your locker during the day.

Need to bring a bag to class?

Any bags/cases brought to class must fit on the tray under your chair.

They cannot be hung on your chair or left on the floor as they are a tripping hazard.



Personal Electronics Policy #11

Your personal electronic devices – phones, tablets, watches, etc. – should be OFF during class time and in a bag or the caddy – not your pocket.

There may be times you will be allowed to use them, but only with permission.

If the teacher sees or hears the device, you will it to the office.

You will need to see Mr. Snider AT THE END OF THE DAY to get it back.

Other offenses will require your parents to get the device or losing the privilege to bring it to school!



A few things about your laptops ...

Laptops should remain **CLOSED** every day until I tell you to **OPEN** them for a class activity or lesson.

Remember, the laptops are provided for **school-related use**. Messaging friends, playing games, and other activities not related to school are not allowed.



You will need to use the sites and resources listed on my classroom page at http://sciencespot.net/.

FAILING TO FOLLOW the computer rules (listed in the school handbook) will result in the loss of laptop privileges and you will have to **COMPLETE ALTERNATE ASSIGNMENTS** for online/technology projects.

Things to know ...

 \succ We will not be using the laptops every minute of every class period, but we will use them most days.

> If you do not have Internet access at home, you must let me know and I will show you how to access the class materials.

 \succ If you have problems, let me know as soon as possible so we can get them fixed.

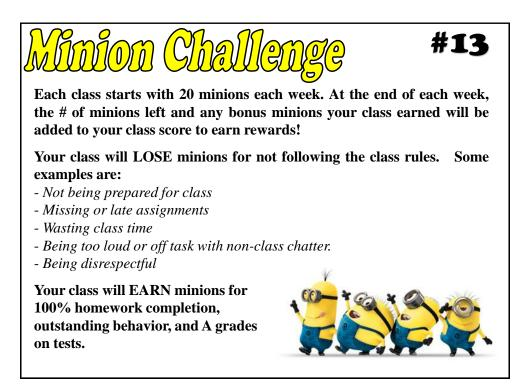
A note about drinks, snacks, candy, & gum ...


You are allowed to have a clear bottle for water. *If your bottle "sweats", be sure to get a paper towel to soak up the water.*

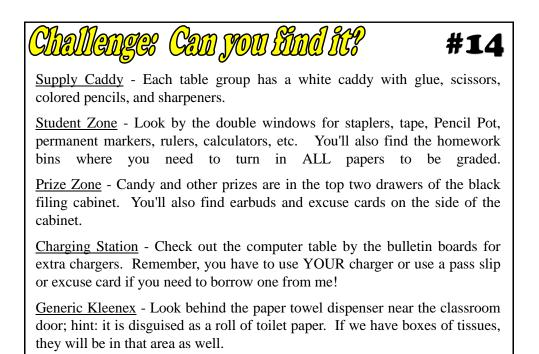
Ask permission FIRST for other beverages, snacks, or candy you have gotten as a reward/prize from another teacher.

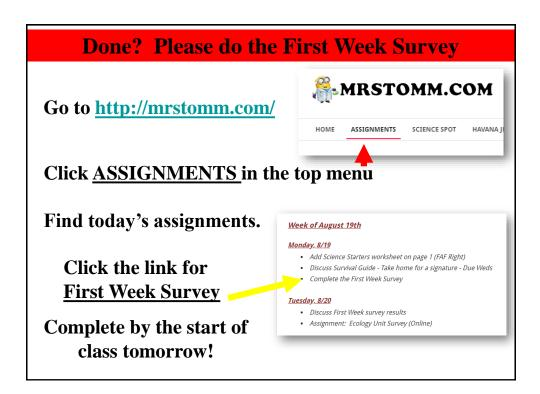
You are allowed to chew gum during my class AS LONG AS it doesn't cause problems - chomping, bubbles popping, find it on the floor, under the tables/seats, or anywhere else it doesn't belong. Having problems? No more gum will be allowed in my room and it will be gum page time!














Finish early? Work on other homework or your notebook cover until I tell you to pack up and line up!

You can also go to MRSTOMM.COM → ASSIGNMENTS to find the link for the CLASS CHALLENGE on Quizlet!

(Quizlet Live coming tomorrow!)